

Wylondria Jefferson, Workforce Outreach Coordinator

in the Labor Market Information Division



SOUTH CAROLINA DEPARTMENT OF **Employment and Workforce**

"The Workforce Agency"

For:






LABOR MARKET INFORMATION (LMI)

Labor Market Information (LMI) consists of data, statistics, and analysis related to employment and the workforce including:

- Labor Supply and Demand
- Industry Employment and Wages
- Occupational Employment and Wages Statistics (OEWS)
- Labor Force and Unemployment Figures
- Quarterly Census of Employment and Wages (QCEW)
- Employment Projections
- Labor Force Demographics







WHO's INTERESTED in LMI?

Workers and jobseekers might want to know how many people are employed in a particular industry or occupation and how much they make, as would their current or potential employers.



- elected officials and other policymakers
- education professionals
- economic developers
- academic researchers
- media outlets
- students
- you, obviously







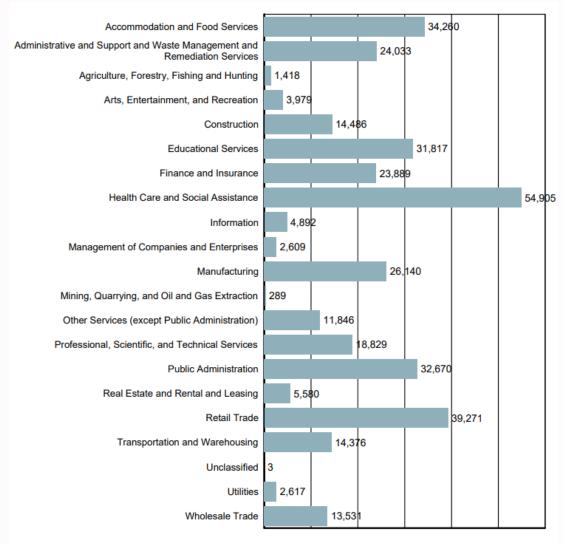


Midlands Employment

Top 20 Largest Employers in the Midlands

Corporation Name AMAZON COM SERVICES INC BLUE CROSS BLUE SHIELD OF SC CHARTER COMMUNICATIONS LLC DEPARTMENT OF VETERANS AFFAIRS DEPT OF DEFENSE LEXINGTON COUNTY HEALTH SERVICE DIS LEXINGTON COUNTY SCHOOL DISTRICT 1 LEXINGTON COUNTY SCHOOL DISTRICT 5 Lexington Health Inc MICHELIN NORTH AMERICA INC PRISMA HEALTH MIDLANDS RICHLAND COUNTY RICHLAND COUNTY SCHOOL DISTRICT #1 RICHLAND COUNTY SCHOOL DISTRICT 1 RICHLAND COUNTY SCHOOL DISTRICT 2 SC DEPARTMENT OF CORRECTIONS UNIVERSAL PROTECTION SERVICE LLC UNIVERSITY OF SOUTH CAROLINA WAL-MART ASSOCIATES INC WELLS FARGO & COMPANY INC.

Employment by Industry in the Midlands



Source: S.C. Department of Employment & Workforce Quarterly Census of Employment and Wages (QCEW) - 2024 Q1



Source: S.C. Department of Employment & Workforce - 2024 Q1



Labor Market Projections

(Total Employment by Industry)



Note: Projections are available by Workforce Investment Area (WIA). The data displayed is selected from the appropriate WIA.

Central WIOA Region	2020	2030			
Industry	Estimated Employment	Projected Employment	Change	Percent Change	Annual Percent
Total All Industries	630,719	706,710	75,991	12.05	1.14
Health Care and Social Assistance	68,427	85,526	17,099	24.99	2.26
Accommodation and Food Services	50,082	59,036	8,954	17.88	1.66
Administrative and Support and Waste Management and Remediat	46,487	54,850	8,363	17.99	1.67
Retail Trade	66,615	71,735	5,120	7.69	0.74
Finance and Insurance	31,164	35,719	4,555	14.62	1.37
Manufacturing	59,521	63,889	4,368	7.34	0.71
Educational Services	51,217	55,241	4,024	7.86	0.76
Government	55,768	59,728	3,960	7.10	0.69
Other Services (except Government)	28,109	31,683	3,574	12.71	1.20
Professional, Scientific, and Technical Services	28,759	31,979	3,220	11.20	1.07
Wholesale Trade	22,084	24,918	2,834	12.83	1.21
Transportation and Warehousing	15,816	18,117	2,301	14.55	1.37
Arts, Entertainment, and Recreation	5,469	7,120	1,651	30.19	2.67
Information	7,952	9,365	1,413	17.77	1.65
Management of Companies and Enterprises	10,860	12,116	1,256	11.57	1.10
Real Estate and Rental and Leasing	7,897	8,564	667	8.45	0.81
Construction	28,161	28,563	402	1.43	0.14
Agriculture, Forestry, Fishing and Hunting	3,630	3,641	11	0.30	0.03
Mining	457	436	-21	-4.60	-0.47
Utilities	4,219	3,974	-245	-5.81	-0.60

Source: S.C. Department of Employment & Workforce - Industry Projections





LMI Bridging the Gap with Education





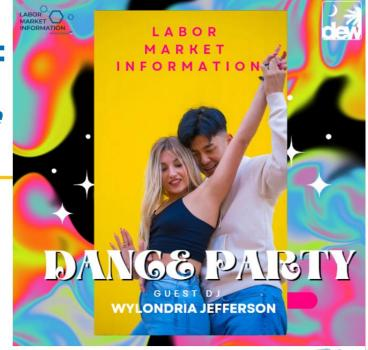


A Dance Party with Labor Market Information (LMI):

Learning New Moves to Choreograph Your Course Curriculum

Wylondria Jefferson, Workforce Outreach Coordinator in the Labor Market Information Division

at the South Carolina Department of Employment and Workforce

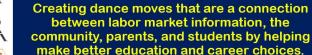






CHOREOGRAPHY FOR THIS SESSION:









SOUTH CAROLINA DEPARTMENT OF Employment and Workforce














LMI DANCE CLASS PROVIDES:













The "FLAVORS" to Preparing Students about Emerging Careers-Workforce

Wylondria Jefferson, Workforce Outreach Coordinator, Labor Market Information Division at South Carolina Department of Employment and Workforce





INGREDIENTS NEEDED:













	Love and Hate
Jobs that I would LOVE:	Why?
Anything in common?	
Jobs that I would HATE:	Why?
Anything in common?	

Provided by the South Carolina Department of Employment and Workforce, Business Intelligence Department

Take 5 minutes
to write about
a job you
would love to
do and jobs you
would <u>hate</u> to
do.

Explain why and be prepared to share.

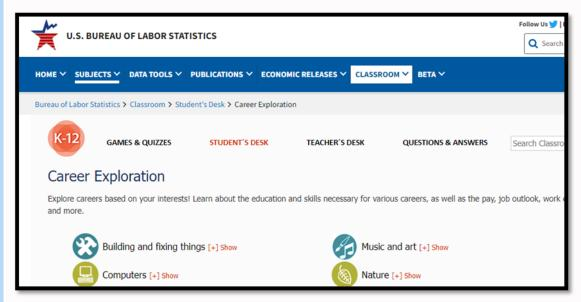




...OR JOBS BASED ON YOUR FAVORITE CLASSES


What class do you hate to miss?

In what subject(s) do you get good grades?



Bureau of Labor Statistics at www.bls.gov/k12/students/careers/career-exploration.htm





https://rms.jcsd.net/apps/pages/index.jsp?uREC_ID=440083&type=d&pREC_ID=1814700





SALARY: CAN I LIVE ON THAT AMOUNT?



Expense	(each month)
market market and	manate ittentierti

Housing, 1 bedroom apartment

Electricity

Cell Phone/Cable/Internet

Food (eat mostly at home)

Transportation: Small car (includes car payment, insurance, gas and maintenance)

Clothes/Personal Care (Some new clothes, grooming essentials, hair care and gym membership)

Health Insurance (from work)

Fun (split between hanging out at home and going out)

TOTAL MONTHLY EXPENSES

Annual Expenses Federal Taxes State Taxes

Total Salary Needed



Actu	al
619	Version of
\$	956
S	144.73

\$75/\$100/\$67.50

\$304.20

\$309/\$89/\$164/\$99



\$161/\$60/\$3
\$96/\$26
\$200

\$31,062 \$2,019.03 \$2,174.34 \$35,255.37

\$2,588.50





YOUTH EMPLOYMENT SITE (YES)



Scan to be among the first employers to take advantage of this incredible new resource!



https://app.brazenconnect.com/app/events/Bn0gV#!lobby;eventCode=Bn0gV









LMI LANDING PAGE

SC WORKS











SCWOrkforceinfo.com

SOUTH CAROLINA LABOR MARKET INFORMATION

LATEST NEWS

APRIL 2023 EMPLOYMENT SITUATION

Posted May 19, 2023

The April 2023 press release of the state's Employment Situation is available by clicking here.

APRIL 2023 LOCAL AREA UNEMPLOYMENT STATISTICS

Posted May 19, 2023

The April 2023 data release of the Local Area Unemployment Statistics program is available by clicking the "Local Area Unemployment Statistics (Household Survey)" button to the right.

APRIL 2023 CURRENT EMPLOYMENT STATISTICS

Posted May 19, 2023

The April 2023 data release of the Current Employment Statistics program is available by clicking the "Current Employment Statistics (Employer Survey)" button to the right.

APRIL 2023 LABOR SUPPLY AND DEMAND REPORT

Posted June 2, 2023

The April 2023 release of the Labor Supply and Demand Report is available by clicking the "Labor Supply and Demand" button to the right.

MARCH 2023 COMMUNITY PROFILE REPORTS

Posted April 21, 2023

The March 2023 release of the Community Profile Reports are available by clicking the "Community Profiles" button to the right.

MARCH 2023 EMPLOYMENT SITUATION

QUICK LINKS



Local Area Unemployment Statistics (Household Survey)



Occupational Employment and Wage Statistics



Hot Job



Community Profiles





Current Employment Statistics (Employer Survey)



Employment Projections



Job Journey



Regional Economic Reports





Quarterly Census of Employment and Wage



Occupation and Staffing Data



Job Listings Data



South Carolina Data Trends





WHAT IF I NEED TRAINING TO GET A JOB?





AND JOB SEEKERS TOGETHER

MIDLANDS

A proud partner of the americaniobcenter network

Locations Job Seekers Business WIOA Workshops Partners Resources

WHAT WEDO

SC Works Midlands connects job seekers and employers through programs and partnerships. A proud partner of the American Job Center system.





Find a job. Find an employee. Find a center.



WIOA Program

Access to employment and training assistance.



Workshops & Training

Workshop and training classes In-person and virtual.



Job Seekers

Resources for anyone looking for a new job or career.



Business Services

Services to help businesses hire, train, and retain talent.



Partners & Resources

Additional Partner & Community resources.

Let us know how we are doing.

Feedback







THE LABOR MARKET INFORMATION DIVISION SUPPORTS SOUTH CAROLINA'S BUSINESSES, ITS WORKFORCE AND ECONOMIC DEVELOPMENT SYSTEM, THE WORKERS OF TODAY AND TOMORROW, AND BRIDGING THE GAP BETWEEN LABOR MARKET INFORMATION AND OUR STUDENTS TO AID IN MAKING BETTER EDUCATION



AND CAREER CHOICES.

SCOIS/REALTY CHECK: A FREE SOUTH CAROLINA'S OFFICIAL COLLEGE AND CAREER READINESS PLATFORM WITH AN ACTIVITY ABOUT "REALITY CHECK" (THE COST OF LIVING CALCULATIONS BASED ON THE CAREER AND LIFESTYLE)



JOB JOURNEY: VARIOUS CAREERS AVAILABLE AND DETIALED INFORMATION (WAGES, EDUCATION, ETC.)



O'NET: A FREE ONLINE DATABASE
THAT CONTAINS HUNDREDS OF JOB
DEFINITIONS TO HELP STUDENTS,
JOB SEEKERS, BUSINESSES, AND
WORKFORCE DEVELOPMENT
PROFESSIONALS TO UNDERSTAND
TODAY'S WORLD OF WORK IN THE
UNITED STATES.





MORE YOU EARN: HIGHLIGHTS THE EDUCATION LEVEL AND SALARY TO BE MADE:



LMI/OCCUPATION GAMES: VARIOUS GAMES
(SPOT THE DIFFERENCE, CROSSWORD
PUZZLES, WORD SEARCH, ETC.



Employment and Workforce

DOL: ADMINISTRATION OF FEDERAL LAWS GOVERNING OCCUPATIONAL SAFETY AND HEALTH, WAGE AND HOUR STANDARDS, UNEMPLOYMENT BENEFITS,

INFORMATION: ·LABOR MARKET INFORMATION: LMICUSTOMERSERVICE@DEW.SC.GOV
·DATA DASHBOARD: HTTPS://DEW.SC.GOV/DATA-AND-STATISTICS/DATA-DASHBOARD





INFORMATION & CONTACT

- Labor Market Information: Imicustomerservice@dew.sc.gov
- Data Dashboard: https://dew.sc.gov/data-and-statistics/data-dashboard
- Wylondria Jefferson Workforce Outreach Coordinator <u>Wiefferson@dew.sc.gov</u> 803-737-0352 (office) 803-629-0827 (mobile)
- Taylor Hendrix; Workforce Insights Analyst <u>Tahendrix@dew.sc.gov</u> 803-737-0164 (office) 839-213-2489 (mobile)



Tell us how we did!

Regional Economic- Please take the feedback survey **Workforce Reports**





DATA DASHBOARD



I MI WFBSITE



TRENDS



COMMUNITY PROFILE













QUESTIONS?



